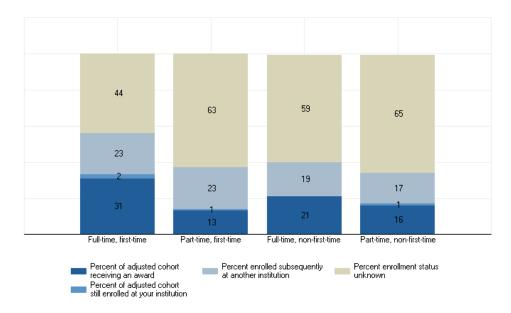
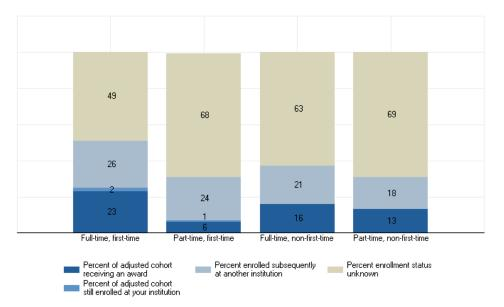


Award and enrollment rates of degree/certificate-seeking undergraduate students who entered the institution in 2012-13, by cohort

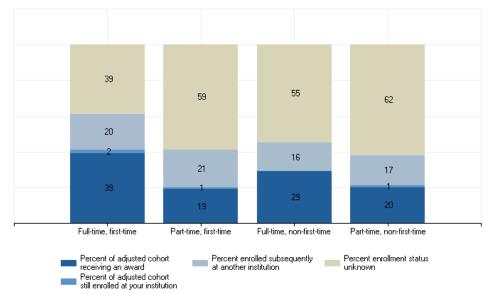


Award and enrollment rates of degree/certificate-seeking undergraduate students who entered the institution in 2012-13, by Pell status and cohort

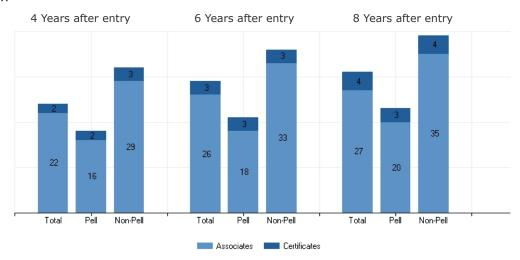
Students receiving Pell Grants



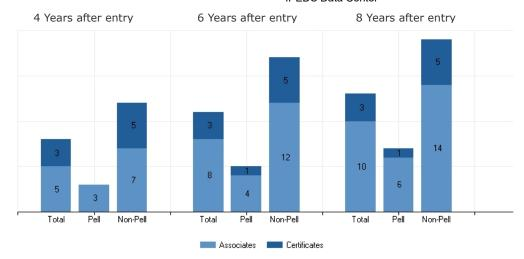
Students not receiving Pell Grants



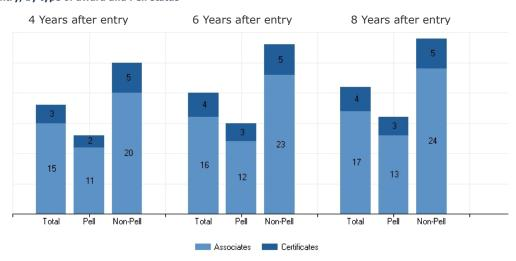
Percent of full-time, first-time entering students receiving an award at four, six, and eight years after entry, by type of award and Pell status



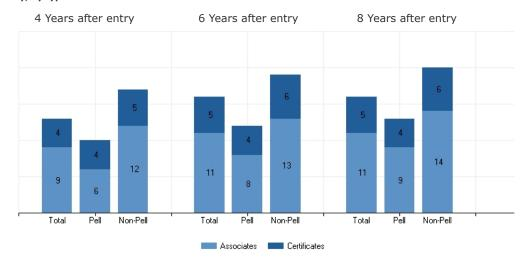
Percent of part-time, first-time entering students receiving an award at four, six, and eight years after entry, by type of award and Pell status



Percent of full-time, non-first-time entering students receiving an award at four, six, and eight years after entry, by type of award and Pell status



Percent of part-time, non-first-time entering students receiving an award at four, six, and eight years after entry, by type of award and Pell status



Award and enrollment status are based on the student's completion status as of August 31, 2020.

- Finance
- Human Resources
- Academic Libraries

7/13/22, 12:08 PM **IPEDS Data Center**

NCES National Center for Education Statistics IES

Explore the Institute of Education Sciences

IES Home

About

Publications Data Funding News

IES Centers NCEE NCER NCES Home About Programs Data Data Training News

Kids' Zone NCSER

IES Policies and Standards

ED Data Inventory IES Diversity Statement NCES Statistical Standards Peer Review Process

Privacy and Security Policies Public Access Policy

Contact Us

U.S. Department of Education

Additional Resources

ERIC Sitemap

Organizational Chart